DISCOVERY SUMIMIT EXPLORING DATA INSPIRING INNOVATION

TAP TO GO
BACK TO
KIOSK MENU

Jim Pappas, Susan Roweton, and J. Bruce Dunne Tissue Effect Research, Surgical Innovations, Advanced Energy & Stapling, Medtronic, Boulder, Colorado

Abstract

Medtronic R&D engineers create thousands of *ex vivo* and *in vivo* blood vessel seals each year for the development of new LigaSure™ devices and generators. These seals are used to evaluate important performance parameters like burst pressure and thermal spread, parameters determined by known and unknown variables.

JMP® Pro 13 has proven to be powerful for exploring the influence of experimental and electrical variables on performance parameters. Using JSL to create deployable visualization, mining, and modeling apps that can be utilized by product development teams has facilitated the creation and growth of a data exploration culture.

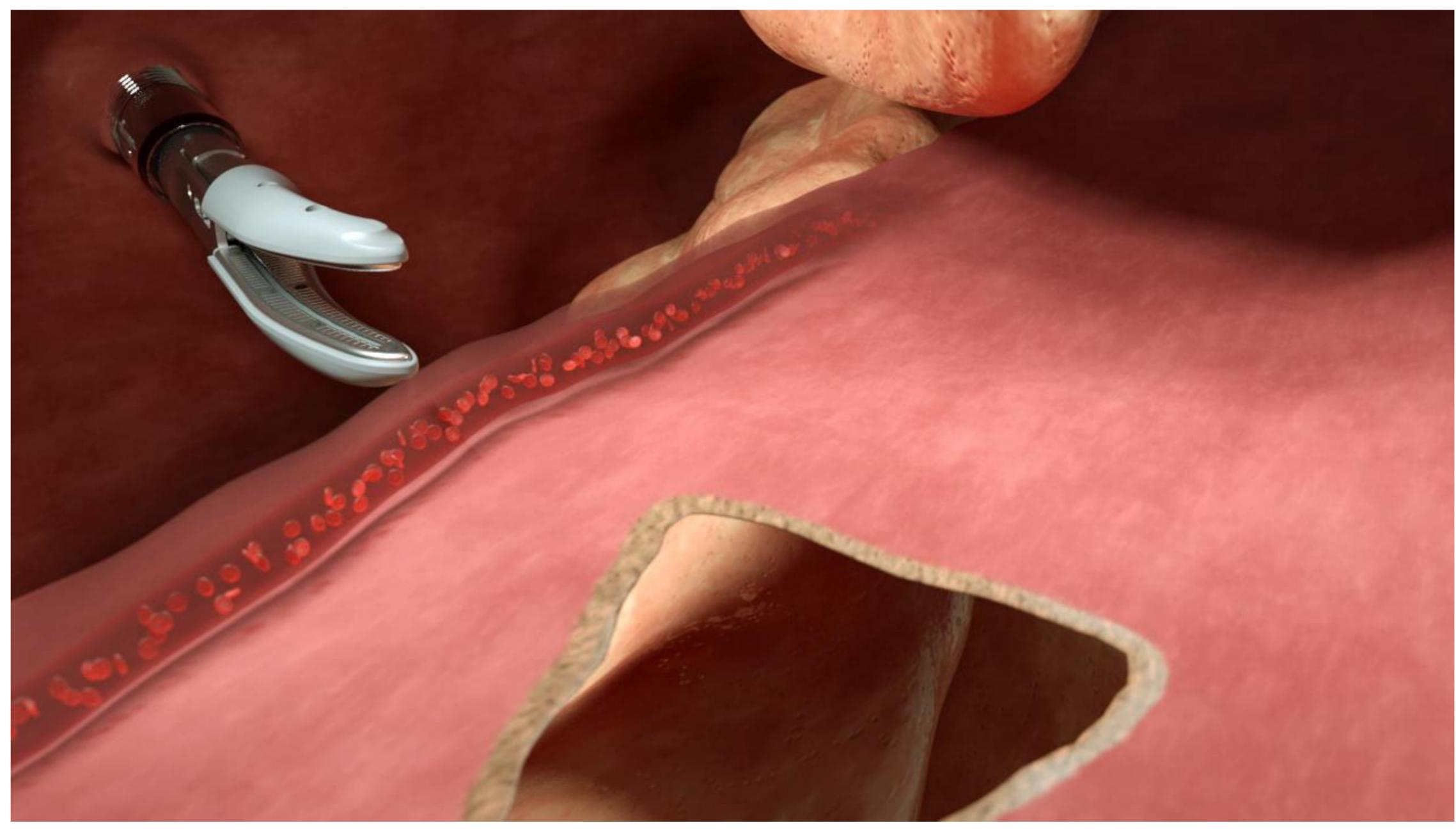
Benefits

- Data visualizations drive a greater understanding of device performance.
- JSL and Query Builder power the creation of deployable apps for use by all project scientists and engineers—not just those extensively trained in data science analysis methods
- Intuitive and accessible tools all product development teams to more readily explore and utilize all of their data.
- Technical risks and **opportunities** to improve device performance can be **identified** as early as possible during product development.

Experimental Methods

LigaSure™ Vessel Sealing Devices


LigaSure™ devices use RF energy and pressure to fuse blood vessels. Device- and generator-specific algorithms control sealing.



Click above to play video




Jim Pappas, Susan Roweton, and J. Bruce Dunne Tissue Effect Research, Surgical Innovations, Advanced Energy & Stapling, Medtronic, Boulder, Colorado



Experimental Methods

Burst Testing

Sealed vessels are infused with saline at a constant rate until seal failure occurs and that burst pressure is recorded.



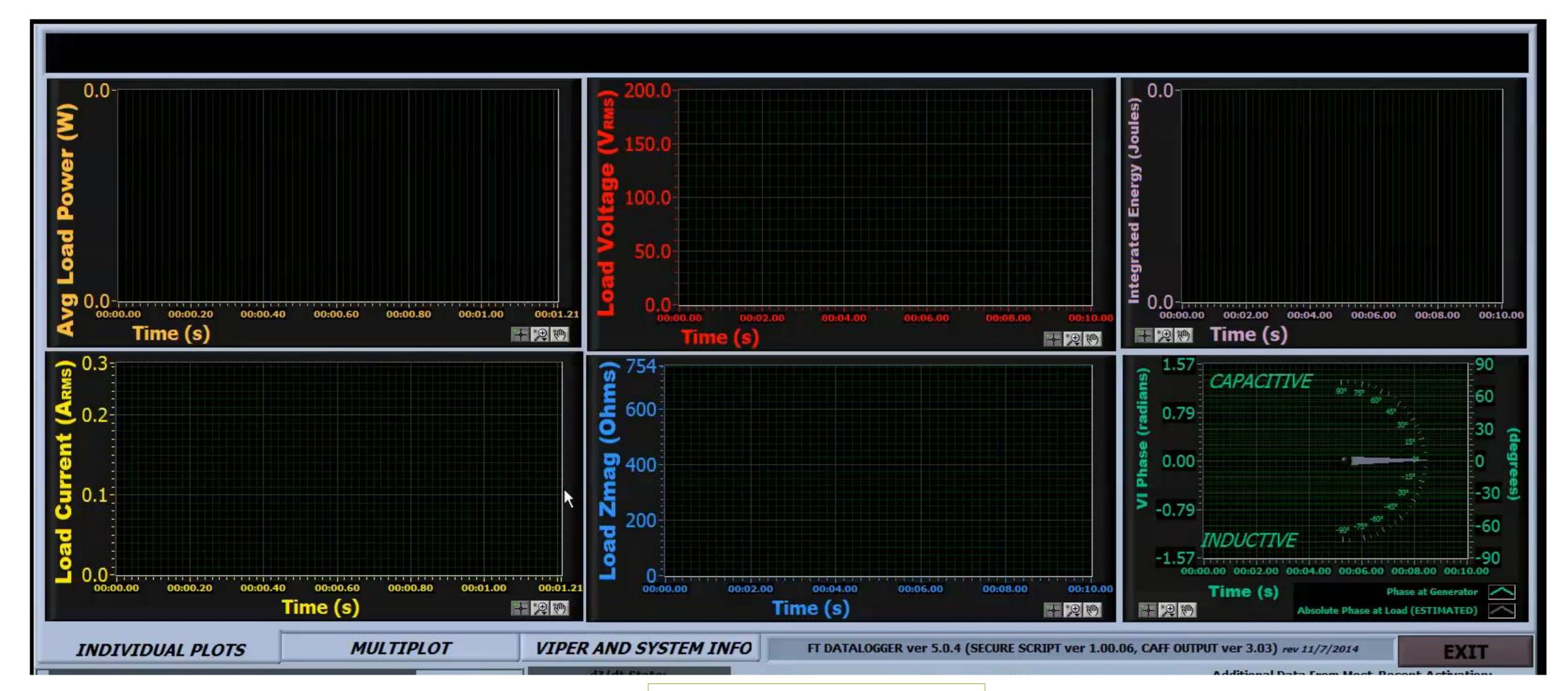


Thermal Spread Measurement

Sealed blood vessels are examined histologically to determine the distance the thermal tissue effect extends from the seal site.

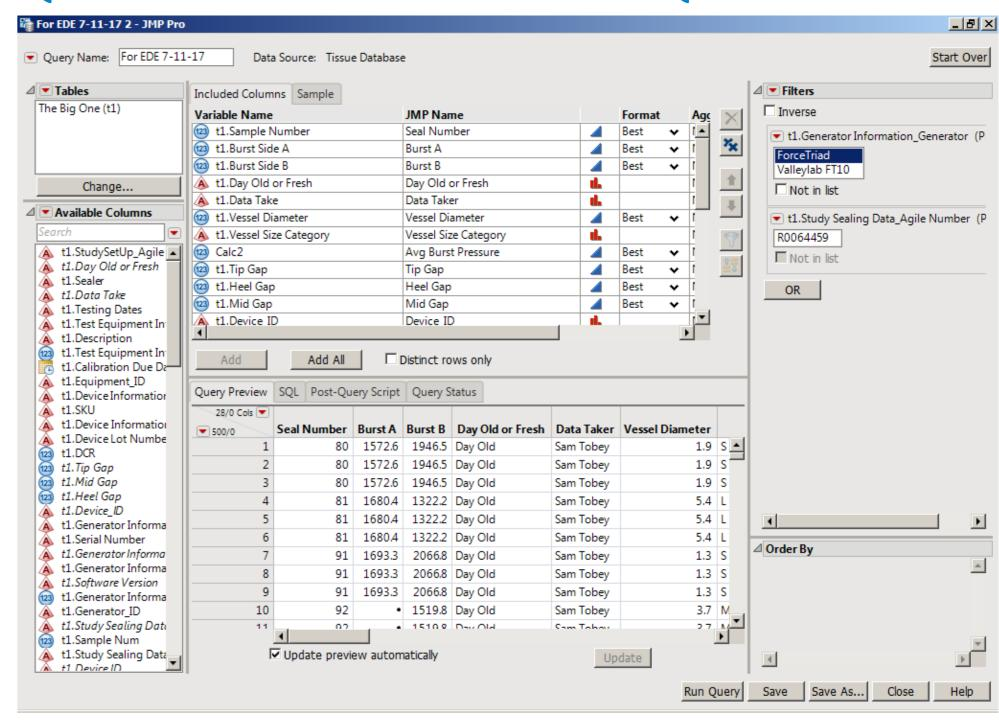
Vessel Sealing and Electrical Data Capture

As seals are created on ex vivo porcine renal arteries, electrical data is captured for each seal. Electrical variables determine performance.



Query Builder

JMP Queries Tissue Effect Research SQL Database



JSL & Visual Apps

JSL Ideal for Making User-Friendly Apps

```
If( !Contains( col_name_list, "Avg Burst Pressure" ),
dt << New Column( "Avg Burst Pressure", character, "numeric" ) // create Average Burst Presure
If( !Contains( col_name_list, "Min Burst Pressure" ),
dt << New Column( "Min Burst Pressure", character, "numeric" ) // create Minimum Burst Pressure
For Each Row( :Avg Burst Pressure = Mean( :Burst A, :Burst B ) ); // do the math
For Each Row( :Min Burst Pressure = Minimum( :Burst A, :Burst B ) ); // do the math
Glue( xCol = Column( "Vessel Diameter" ), yCol = Column( "Avg Burst Pressure" ), sealNum = Column( "Seal Number" ) );
// GET PARAMETERS OF INTEREST (EX. EVARIABLES, COL, GRAPHSIZE, ETC)
title( "JMP Electrical Data Explorer 1.0 - Tissue Effect Research and Data Analytics, Medtronic" ),
eVariables = ColList( "Columns that contain variables to explore", MinCol( 2 ), DataType( "numeric" ) ),
gVariables = ColList( "Optional Columns for Group values and/or Validation status* ", MinCol( 0 ), DataType( "character" ) ),
pVariables = ColList( "* Optional columns containing model predictions", MinCol( 0 ), DataType( "numeric" ) ),
HList( "Table = " || Char( tablename ) ),
HList( "Seal Number entered into Database" )
HList( "Y = Average Burst Pressure (mmHg) " ),
HList( "X = Vessel Diameter (mm)" ),
Hlist( " " ),
HList(
" low burst averages at: "
                                                                                 Medtronic
lowburst = EditNumber( 500 )
" high burst averages at "
highburst = EditNumber( 1500 ),
                                                                                 Further, Together
```

Click above to play video



Jim Pappas, Susan Roweton, and J. Bruce Dunne

Tissue Effect Research, Surgical Innovations, Advanced Energy & Stapling, Medtronic, Boulder, Colorado

Growing Exploration & Analysis Culture



Application for visually analyzing trends and patterns between electrical variables and seal burst pressure or thermal spread.



Feedback from Team Members:

"With the click of a button, I get a great summary of my data and plots that are easy to read and follow."

"I use it on every study I do."

"... much faster and less work intensive ... "

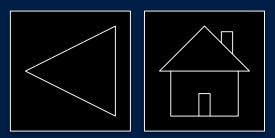
"... really eases the analysis when you have a large number of different data responses across a number of different factors."

"... get a better picture of different interactions that I would miss on my own."

"... substantially decreases analysis time on burst studies, improving the Tissue Group's time efficiency. "

Electrical Data Explorer





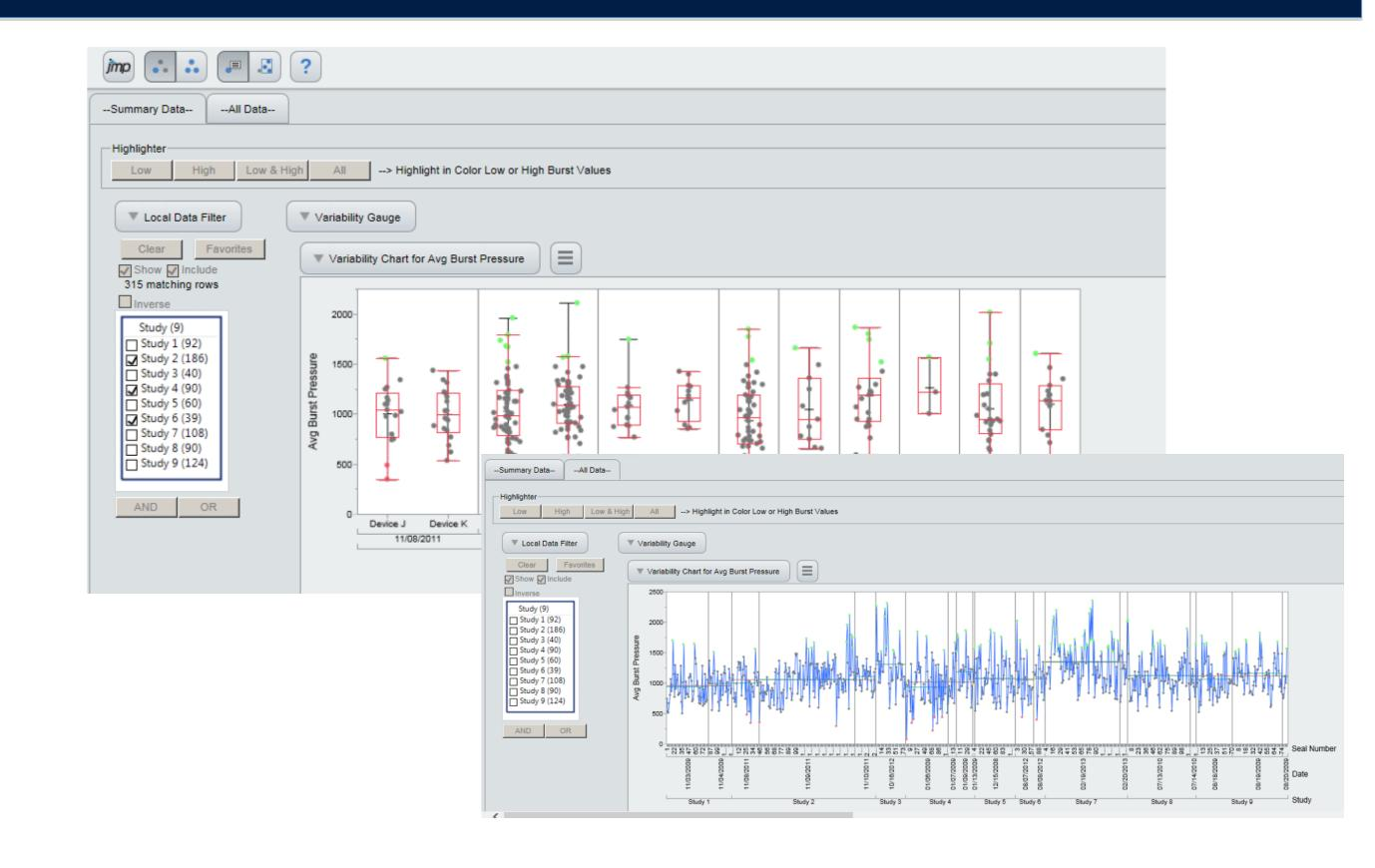
Jim Pappas, Susan Roweton, and J. Bruce Dunne Tissue Effect Research, Surgical Innovations, Advanced Energy & Stapling, Medtronic, Boulder, Colorado

Interactive Performance Dashboard

Interactive Performance Dashboard™

Analysis of historical and comprehensive performance data deployed as interactive HTML's to internal customers and project teams.

Interactive Performance Dashboard



Next Steps

Database Creation

- Ongoing assessment of production device performance provides valuable Quality data
- Comprehensive database required for effective predictive modeling

Modeling with Additional Experimental Factors

- Pressure and temperature data not typically acquired
- Work ongoing to capture this data with electrical and burst data



Click above to play video